ENABLING THE CIRCULAR ECONOMY

FINANCIAL PRESENTATION | MAY 2021 ANNUAL GENERAL MEETING



CAUTIONARY NOTE

This document contains proprietary information and is being provided solely for information purposes by AMG Advanced Metallurgical Group N.V. (The "Company") and may not be reproduced in any form or further distributed to any other person or published, in whole or in part, for any purpose, except with the prior written consent of the company. Failure to comply with this restriction may constitute a violation of applicable securities laws.

This presentation does not constitute or form part of, and should not be construed as, an offer to sell or issue or the solicitation of an offer to buy or acquire securities of the Company or any of its subsidiaries nor should it or any part of it, nor the fact of its distribution, form the basis of, or be relied on in connection with, any contract or commitment whatsoever.

This presentation has been prepared by, and is the sole responsibility of, the Company. This document, any presentation made in conjunction herewith and any accompanying materials are for information only and are not a prospectus, offering circular or admission document. This presentation does not form a part of, and should not be construed as, an offer, invitation or solicitation to subscribe for or purchase, or dispose of any of the securities of the companies mentioned in this presentation. These materials do not constitute an offer of securities for sale in the United States or an invitation or an offer to the public or form of application to subscribe for securities. Neither this presentation nor anything contained herein shall form the basis of, or be relied on in connection with, any offer or commitment whatsoever. The information contained in this presentation has not been independently verified. No representation or warranty, express or implied, is made as to, and no reliance should be placed on, the fairness, accuracy or completeness of the information or the opinions contained herein. The extent allowed by law, none of the Company or its affiliates, advisors or representatives accept any liability whatsoever (in negligence or otherwise) for any loss howsoever arising from any use of this presentation or its contents or otherwise arising in connection with the presentation.

Certain statements in this presentation constitute forward-looking statements, including statements regarding the Company's financial position, business strategy, plans and objectives of management for future operations. These statements, which contain the words "believe," "expect," "anticipate," "intends," "estimate," "forecast," "project," "will," "may," "should" and similar expressions, reflect the beliefs and expectations of the management board of directors of the Company and are subject to risks and uncertainties that may cause actual results to differ materially. These risks and uncertainties include, among other factors, the achievement of the anticipated levels of profitability, growth, cost and synergy of the Company's recent acquisitions, the timely development and acceptance of new products, the impact of competitive pricing, the ability to obtain necessary regulatory approvals, and the impact of general business and global economic conditions. These and other factors could adversely affect the outcome and financial effects of the plans and events described herein.

Neither the Company, nor any of its respective agents, employees or advisors intend or have any duty or obligation to supplement, amend, update or revise any of the forward-looking statements contained in this presentation.

The information and opinions contained in this document are provided as at the date of this presentation and are subject to change without notice.

This document has not been approved by any competent regulatory or supervisory authority.

2020 Financial Review Financial Highlights Financial Data & ROCE

4

5

7

9

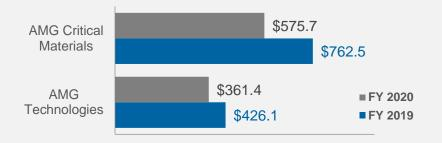
Q1 2021 Financial Highlights Financial Highlights

Operational Update

DIVISIONAL FINANCIAL HIGHLIGHTS - FY 2020 VS. FY 2019

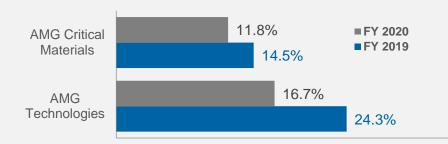
REVENUE

FY 2020 \$937.1 MILLION FY 2019 \$1,188.6 MILLION



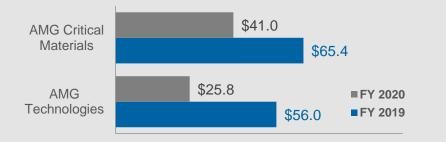
GROSS MARGIN AFTER NON-RECURRING ITEMS

FY 2020 13.7% FY 2019 18.0%



EBITDA

FY 2020 \$66.8 MILLION FY 2019 \$121.4 MILLION



CAPITAL EXPENDITURE

FY 2020 \$137.7 MILLION FY 2019 \$79.4 MILLION





5-YEAR TREND: EBITDA & ROCE



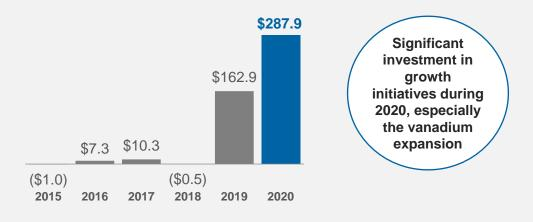
- 2020 EBITDA is down 45% versus 2019 as a result of lower profitability due to the pandemicrelated impacts to AMG's business
- Both market prices and demand for AMG's products strengthened in the second half of 2020, and have further accelerated in 2021

 2020 annualized ROCE decreased to 3.5% from 13.7% in 2019 due to the challenging economic environment

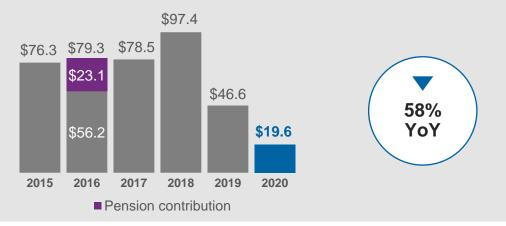


5-YEAR TREND: NET DEBT & OPERATING CASH FLOW

NET DEBT (CASH) (IN MILLIONS OF US DOLLARS)



OPERATING CASH FLOW (IN MILLIONS OF US DOLLARS)



- Net debt at year end: \$287.9 million
- AMG's primary debt facility is a \$650 million multicurrency term loan and revolving credit facility
 - \$350 million 7-year senior secured term loan B facility, a \$200 million 5year senior secured revolving credit facility, and €85 million of bilateral letter of credit facilities to support AMG Engineering
 - In compliance with all debt covenants
- AMG generated cash from operating activities of \$19.6 million during 2020



Q1 2021 FINANCIAL HIGHLIGHTS

REVENUE: \$264M	 AMG Critical Materials Technologies provided 46% of the Company's revenue for the quarter, while AMG Critical Minerals and AMG Clean Energy Materials generated 28% and 27%, respectively.
	 Revenue was down relative to the prior year mainly due to reduced aerospace activity and volume reductions in the Critical Materials Technologies segment.
EBITDA: \$28M	 The 27% EBITDA increase versus Q1 2020 was due to increased profitability, driven largely by higher sales volumes and higher sales prices in the Clean Energy Materials and Critical Minerals segments.
ROCE: 9.4%	 The increase in return on capital employed is driven by the increased profitability noted above.



Q1 2021 FINANCIAL HIGHLIGHTS

AMG CLEAN ENERGY MATERIALS	 Revenue: \$70.6 million Adjusted gross profit: \$13.4 million 3% decrease in SG&A versus Q1 2020
AMG CRITICAL MINERALS	 Revenue: \$72.9 million Adjusted gross profit: \$13.1 million 32% increase in EBITDA versus Q1 2020
AMG CRITICAL MATERIALS TECHNOLOGIES	 Revenue: \$120.4 million Adjusted gross profit: \$20.6 million Book to bill ratio: 1.03
MARCH 31, 2021 FINANCIAL POSITION	 Cash: \$211.1 million Net debt: \$317.2 million Total liquidity: \$380.9 million

OPERATIONAL UPDATE 2020 – CURRENT

AMG Group

- In March 2020, we initiated an intensive program of liquidity maintenance. This program included cuts to variable compensation, professional fees, and other ancillary expenses that resulted in a reduction of our SG&A cost of \$26 million versus 2019 levels. It also included extensive operational changes which resulted in a cost savings program of \$18 million across our global operations base.
- Management made the choice to sacrifice profitability by reducing production, reducing inventories, harvesting cash via lower working capital levels, and limiting all nonessential capital projects. The net result of this multipronged effort was that despite poor profitability, AMG ended the year with the same high level of liquidity with which it started.
- AMG was promoted from the Euronext's AScX® (small cap) index to their AMX® (mid cap) index, effective March 22, 2021.
- In April 2021, AMG issued 3.1 million new shares, generating \$118 million of net proceeds and increasing current liquidity to approximately \$500 million. With this equity raise, in combination with cash on hand and strong projected cash flow from operations, AMG believes it can fully fund its current strategic Clean Energy Materials projects while maintaining strong balance sheet and liquidity positions.



OPERATIONAL UPDATE 2020 – CURRENT

AMG Clean Energy Materials

- AMG Lithium GmbH invested in a solid state battery (SSB) pilot plant to complement its state-of-the-art battery materials laboratory located in Frankfurt, Germany.
- AMG Vanadium signed a new long-term, multi-year agreement in Q1 2021 to process and recycle spent catalysts from a major oil refinery operator in North America.
- AMG Brazil entered into an Exclusive Cooperation Agreement ("ECA") with one of its major customers for lithium concentrates. The ECA provides for AMG Brazil to supply 200,000 DMT over a 5-year supply term, which will be obtained from an expansion (targeting 40,000 DMT per annum) of AMG Brazil's existing lithium concentrate plant. The ECA includes an Advanced Payment for lithium concentrate which will fund AMG Brazil's investment in the expansion.
- AMG Aluminum's Henderson, Kentucky Plant completed over 6 years without a Lost Time Incident. As a result of this achievement, the Henderson plant and all its employees have received the Governor's Safety Award from Governor Andy Beshear and the Kentucky Labor Cabinet.



OPERATIONAL UPDATE 2020 – CURRENT

AMG Critical Materials Technologies

- AMG formed AMG Chrome US LLC ("US Chrome"). US Chrome will manufacture chrome metal products in New Castle, PA, and will be the only producer of chrome metal in the United States.
- AMG Engineering's order intake in 2020 exceeded \$200 million for the year due to significant orders in market segments outside aerospace, including strong orders from specialty steel producers.
- AMG Engineering's Heat Treatment Services business experienced higher demand at the end of 2020 as a result of the rapidly recovering automotive sector.



VANADIUM, MOLYBDENUM AND NICKEL-ZANESVILLE, OHIO



LI PROCESSING, AMG BRAZIL





This announcement appears as a matter of record.



AMG's LAW:

"Everything that can be recycled will be recycled."

AMG ADVANCED METALLURGICAL GROUP N.V. amg-nv.com

