ACCELERATING THE ENERGY TRANSITION

Investor Presentation | Second Quarter 2022



CAUTIONARY NOTE

This document contains proprietary information and is being provided solely for information purposes by AMG Advanced Metallurgical Group N.V. (The "Company") and may not be reproduced in any form or further distributed to any other person or published, in whole or in part, for any purpose, except with the prior written consent of the company. Failure to comply with this restriction may constitute a violation of applicable securities laws.

This presentation does not constitute or form part of, and should not be construed as, an offer to sell or issue or the solicitation of an offer to buy or acquire securities of the Company or any of its subsidiaries nor should it or any part of it, nor the fact of its distribution, form the basis of, or be relied on in connection with, any contract or commitment whatsoever.

This presentation has been prepared by, and is the sole responsibility of, the Company. This document, any presentation made in conjunction herewith and any accompanying materials are for information only and are not a prospectus, offering circular or admission document. This presentation does not form a part of, and should not be construed as, an offer, invitation or solicitation to subscribe for or purchase, or dispose of any of the securities of the companies mentioned in this presentation. These materials do not constitute an offer of securities for sale in the United States or an invitation or an offer to the public or form of application to subscribe for securities. Neither this presentation nor anything contained herein shall form the basis of, or be relied on in connection with, any offer or commitment whatsoever. The information contained in this presentation has not been independently verified. No representation or warranty, express or implied, is made as to, and no reliance should be placed on, the fairness, accuracy or completeness of the information or the opinions contained herein. The Company and its advisors are under no obligation to update or keep current the information contained in this presentation. To the extent allowed by law, none of the Company or its affiliates, advisors or representatives accept any liability whatsoever (in negligence or otherwise) for any loss howsoever arising from any use of this presentation or its contents or otherwise arising in connection with the presentation.

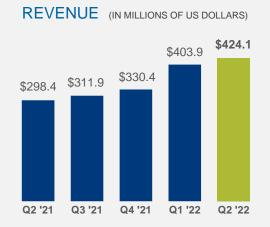
Certain statements in this presentation constitute forward-looking statements, including statements regarding the Company's financial position, business strategy, plans and objectives of management for future operations. These statements, which contain the words "believe," "expect," "anticipate," "intends," "estimate," "forecast," "project," "will," "may," "should" and similar expressions, reflect the beliefs and expectations of the management board of directors of the Company and are subject to risks and uncertainties that may cause actual results to differ materially. These risks and uncertainties include, among other factors, the achievement of the anticipated levels of profitability, growth, cost and synergy of the Company's recent acquisitions, the timely development and acceptance of new products, the impact of competitive pricing, the ability to obtain necessary regulatory approvals, and the impact of general business and global economic conditions. These and other factors could adversely affect the outcome and financial effects of the plans and events described herein.

Neither the Company, nor any of its respective agents, employees or advisors intend or have any duty or obligation to supplement, amend, update or revise any of the forward-looking statements contained in this presentation.

The information and opinions contained in this document are provided as at the date of this presentation and are subject to change without notice.

This document has not been approved by any competent regulatory or supervisory authority.

FINANCIAL HIGHLIGHTS





NET INCOME (LOSS) ATTRIBUTABLE TO SHAREHOLDERS (IN MILLIONS OF US DOLLARS)





EBITDA (IN MILLIONS OF US DOLLARS)





EARNINGS (LOSS) PER SHARE (IN US DOLLARS)



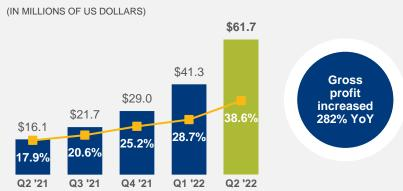


AMG CLEAN ENERGY MATERIALS FINANCIAL HIGHLIGHTS

REVENUE & EBITDA (IN MILLIONS OF US DOLLARS)



GROSS PROFIT EXCLUDING EXCEPTIONAL ITEMS



CAPITAL EXPENDITURES (IN MILLIONS OF US DOLLARS)

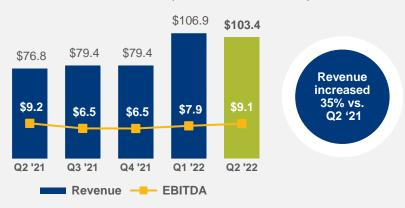


Spending is largely attributable to AMG Vanadium's expansion project

- Gross profit before non-recurring items in Q2 2022 increased 282% compared to Q2 2021 primarily due to higher vanadium, tantalum and lithium concentrate pricing
- SG&A expenses in Q2 2022 were \$11.1 million, \$1.6 million higher than in Q2 2021 due to higher share-based and variable compensation expense
- EBITDA increased 364%, to \$58.2 million, from \$12.6 million due to the improved gross profit

AMG CRITICAL MINERALS FINANCIAL HIGHLIGHTS

REVENUE & EBITDA (IN MILLIONS OF US DOLLARS)



GROSS PROFIT EXCLUDING EXCEPTIONAL ITEMS

(IN MILLIONS OF US DOLLARS)





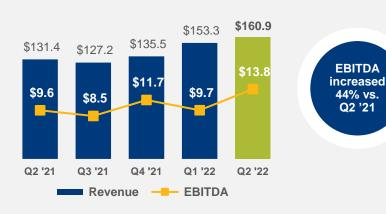
CAPITAL EXPENDITURES (IN MILLIONS OF US DOLLARS)



- Revenue increased by \$26.6 million, or 35%, to \$103.4 million, driven by strong sales volumes of antimony and graphite as well as higher sales prices in silicon and antimony
- Gross profit before non-recurring items of \$14.0 million was \$0.6 million higher than in Q2 2021
- The higher revenue was offset by increased raw material prices as well as the ongoing rise in energy and shipping costs
- SG&A expenses in Q2 2022 slightly increased by 2% compared to Q2 2021
- EBITDA in Q2 2022 was consistent with the same period in 2021 despite ongoing inflationary pressure including energy and shipping cost increases

AMG CRITICAL MATERIALS TECHNOLOGIES FINANCIAL HIGHLIGHTS

REVENUE & EBITDA (IN MILLIONS OF US DOLLARS)



GROSS PROFIT EXCLUDING EXCEPTIONAL ITEMS





ORDER INTAKE (IN MILLIONS OF US DOLLARS)





- Q2 2022 revenue increased by \$29.5 million due to increased titanium alloys sales as well as higher chrome metal pricing associated with improving conditions in the aerospace sector
- Q2 2022 gross profit before non-recurring items increased by \$6.4 million due to the higher volumes and prices
- SG&A expenses increased by \$2.1 million in Q2 2022 compared to the same period in 2021, driven by higher share-based and variable compensation expense and higher professional fees in the current quarter
- The Company signed \$59.8 million in new orders during Q2 2022, representing a 1.10x book to bill ratio

KEY CORPORATE INCOME STATEMENT ITEMS

SG&A EXPENSES (IN MILLIONS OF US DOLLARS)



SG&A increased 11% vs. Q2 '21

- Clean Energy Materials
- Critical Minerals
- Critical Materials Technologies

NET FINANCE COSTS (IN MILLIONS OF US DOLLARS)



Increase mainly driven by non-cash intergroup related foreign exchange losses of \$7.5 million in Q2 '22

TAXES (IN MILLIONS OF US DOLLARS)



expense variance vs. Q2 '21 driven by higher pre-tax income & movements in Brazilian real vs. the US dollar

Income tax

- SG&A expenses were \$37.0 million in Q2 2022 vs. \$33.2 in Q2 2021, with the variance largely driven by higher compensation expense due to higher profitability forecasted for the year and increased professional fees associated with strategic projects
- AMG recorded an income tax expense of \$23.2 million in Q2 2022, compared to a benefit of \$5.6 million in Q2 2021; this variance was mainly driven by higher pre-tax income compared to Q2 2021 and movements in the Brazilian real versus the US dollar
- The effects of the Brazilian real caused a \$3.8 million non-cash tax expense in Q2 2022

CASH FLOW AND WORKING CAPITAL

$\begin{picture}(100,00) \put(0,0){\line(1,0){100}} \put(0,0){\line(1,0){1$



Cash from operating activities was \$39.5 million for Q2 '22 due to higher pre-tax income

NET DEBT (IN MILLIONS OF US DOLLARS)



Increase
vs. YE 2021
mainly due to
the significant
investment in
growth
initiatives

ANNUALIZED ROCE



ROCE increased due to higher profitability during the quarter

WORKING CAPITAL DAYS



Variance vs. Q2 '21 largely driven by increased revenues

APPENDIX



LEADER IN ADVANCED TECHNOLOGIES TO ADDRESS CO2 REDUCTION

CO₂ REDUCTION



A GLOBAL IMPERATIVE FOR THE 21ST CENTURY

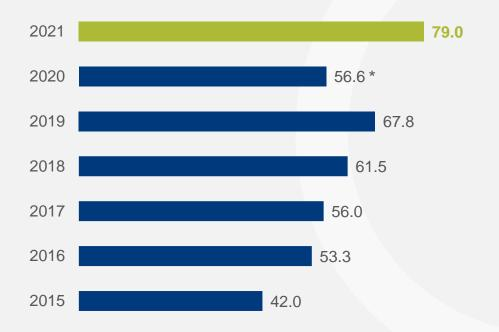
AMG: ENABLING TECHNOLOGIES

Products and processes saving CO₂ emissions during use (e.g., light-weighting and fuel efficiency in the aerospace and automotive industries)

AMG: MITIGATING TECHNOLOGIES

Products and processes saving raw minerals, energy and CO₂ emissions during manufacturing (e.g., recycling of ferrovanadium)

AMG'S ENABLED CO₂ EMISSION REDUCTIONS (Million MT)



QUARTERLY REVENUE DRIVERS

	SEGMENT RESULTS			KEY DRIVERS	
				Price	Volume
	<u>Q2 2022</u>	<u>Q2 2021</u>		Frice	volume
Revenue	\$159.8	\$90.1	Vanadium		
	·		Spodumene		
Gross Profit *	\$61.7	\$16.1	Tantalum	<>	〈〉
CRITICAL MINER	RALS				
SEGMENT RESULTS		KEY DRIVERS			
	Q2 2022	Q2 2021		Price	Volume
Revenue	\$103.4	\$76.8	Graphite	<>	
			Silicon	^	~
Gross Profit *	\$14.0	\$13.4	Antimony	^	^
CRITICAL MATE	RIALS TECHNOLO	GIES			
	SEGMENT RESULTS			KEY DRIVERS	
	Q2 2022	Q2 2021		Price	Volume
5			Chrome		<>
Revenue	\$160.9	\$131.4	Titanium Alloys	<>	^
Gross Profit *	\$27.4	\$21.1	Engineering Book to	Bill	**

^{*} Gross Profit excluding exceptional items

^{**} AMG Engineering variance arrow represents total change in book to bill, not volume or price

CRITICAL MATERIALS — AVERAGE QUARTERLY MARKET PRICES

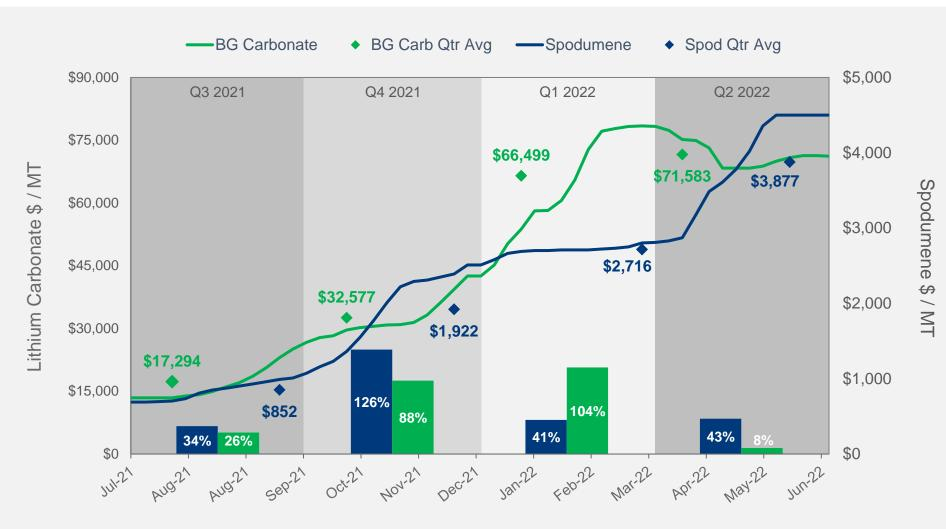
MATERIALS	Q2 2021	Q2 2022	JUL 20, 2022 SPOT	Q2 '22 VS. Q2 '21 % CHANGE	SPOT VS. Q2 '22 % CHANGE
Ferrovanadium (\$/lb) CRU	\$16.34	\$30.53	\$24.50	87%	(20%)
Molybdenum (\$/lb) S&P Global Platts	\$14.08	\$18.47	\$15.75	31%	(15%)
Nickel (\$/MT) Metal Bulletin	\$17,359	\$28,928	\$21,275	67%	(26%)
Chrome Metal (\$/lb) CRU	\$3.63	\$8.69	\$8.10	139%	(7%)
Tantalum (\$/lb) Argus Metals	\$75.98	\$110.29	\$123.50	45%	12%
Spodumene (\$/MT) Asian Metal	\$637	\$3,877	\$4,720	509%	22%
Lithium Carbonate (\$/MT) Asian Metal	\$13,711	\$71,583	\$70,407	422%	(2%)
Antimony (\$/MT) Metal Bulletin	\$10,266	\$14,109	\$13,850	37%	(2%)
Graphite (\$/MT) Benchmark Minerals	\$997	\$1,218	\$1,185	22%	(3%)
Silicon Metal (€/MT) CRU	€2,497	€4,898	€4,700	96%	(4%)

CRITICAL MATERIALS — FULL YEAR AND CURRENT SPOT PRICES

MATERIALS	AVG 2020	AVG 2021	JUL 20, 2022 SPOT	AVG '21 VS. AVG '20 % CHANGE	SPOT VS. AVG '21 % CHANGE
Ferrovanadium (\$/lb) CRU	\$10.81	\$15.81	\$24.50	46%	55%
Molybdenum (\$/lb) S&P Global Platts	\$8.67	\$15.98	\$15.75	84%	(1%)
Nickel (\$/MT) Metal Bulletin	\$13,788	\$18,500	\$21,275	34%	15%
Chrome Metal (\$/lb) CRU	\$3.22	\$4.37	\$8.10	36%	85%
Tantalum (\$/lb) Argus Metals	\$60.15	\$76.01	\$123.50	26%	62%
Spodumene (\$/MT) Asian Metal	\$428	\$971	\$4,720	127%	386%
Lithium Carbonate (\$/MT) Asian Metal	\$6,375	\$18,882	\$70,407	196%	273%
Antimony (\$/MT) Metal Bulletin	\$5,912	\$11,752	\$13,850	99%	18%
Graphite (\$/MT) Benchmark Minerals	\$853	\$1,030	\$1,185	21%	15%
Silicon Metal (€/MT) CRU	€1,808	€3,825	€4,700	112%	23%

LITHIUM CARBONATE VS SPODUMENE PRICES

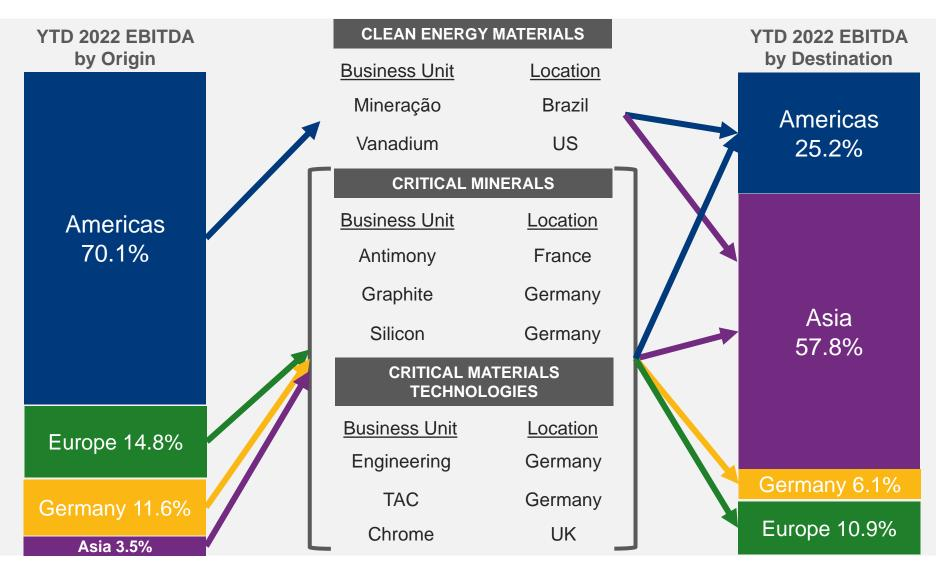
(ASIAN METAL MARKET SPOT)



<u>Notes</u>

- 1. Prices are shown as weekly averages taken over the period July 1, 2021, through June 30, 2022
- 2. Pricing Indexes: Asian Metal's Spodumene Li2O 6%min CIF China USD/mt; and Asian Metal's Lithium Carbonate 99.5%min China RMB/mt, converted to \$/mt

EBITDA BY ORIGIN AND DESTINATION



NET INCOME TO EBITDA RECONCILIATION

(000's USD)	Q2 2022	Q2 2021
Net income	\$29,879	\$4,272
Income tax expense (benefit)	23,156	(5,580)
Net finance cost	12,211	4,761
Equity-settled share-based payment transactions	1,372	1,194
Restructuring expense	41	334
Inventory cost adjustment	-	1,497
Asset impairment expense (reversal)	-	(640)
Environmental provision	-	11,651
Strategic project expense (1)	3,107	2,525
Others	(3)	448
EBIT	69,763	20,462
Depreciation and amortization	11,363	10,939
EBITDA	81,126	31,401

⁽¹⁾ The Company is in the initial development and ramp-up phases for several strategic expansion projects, including AMG Vanadium's expansion project, the joint venture with Shell, Hybrid Lithium Vanadium Redox Flow Battery System, and the lithium expansion in Germany, which incurred project expenses during the quarter but are not yet operational. AMG is adjusting EBITDA for these exceptional charges.